RESEARCH Open Access



Cultural adaptation and validation of the SPICT-ESTM instrument to identify palliative care needs in Chilean older adults

Ximena Farfán-Zuñiga* and Melissa Zimmermann-Vildoso

Abstract

Introduction: Chile presents a context of an aging population and increased life expectancy, leading to many older adults (OA) needing palliative care (PC) during the course of their illness. The SPICT-ES^{$^{\text{IM}}$} is an instrument used to clinically evaluate patients with advanced chronic illness (ACI) to detect PC needs. Validating this instrument in Chile will allow for early detection of OA at risk of clinical deterioration who require this care.

Objective: Adapt and validate the SPICT-ES[™] instrument to identify PC needs among OA in Chile.

Methodology: Study following quantitative design – cross-sectional, descriptive, and developed in three stages: cultural adaptation by expert judgment; preliminary test of the SPICT-ES^{CH} instrument to evaluate reliability and application of the SPICT-ES^{CH} in 292 patients, to determine internal consistency and stability of the instrument. This study was done between January 2019 and July 2021. Participants in the study were nurses and OA from 5 health centers in Santiago, Chile. This study was approved by the Ethics Committee of Universidad de los Andes.

Results: In the cultural adaptation with content validity, following expert judgment, all items were kept. Semantic modifications were made on only three of them. A Lawshe coefficient of 84% which determined SPICT-ES^{CH} as an acceptable instrument for the following stages of validation and reliability. The pilot for the new version in Chile, SPICT-ES^{CH}, determined stability and consistency over time, with a Pearson correlation coefficient (ρ) of 0.9167 (ρ < 0.0001). In the final application of the instrument, to fortify the psychometric evaluation (n = 292) we identified 53.4% positive SPICT-ES^{CH}. The logistical model via OR (< 0.001) showed that the items predicted the positivity of the instrument. The internal consistency obtained was 0.8662, confirming a correlation and intercorrelation between items. 100% of nurses evaluated the SPICT-ES^{CH} as a useful and feasible instrument.

Conclusion: SPICT-ES^{CH} includes all the relevant indicators for adequate clinical identification of PC needs among the Chilean OA population, who could Benefit from the early introduction of palliative support contributing to their quality of life.

Keywords: Palliative care, SPICT-ES Instrument, Identification tool, Chilian

Introduction

Chile presents a set of challenges aligned with overall global population aging [1]. It is estimated that by 2050, the population aged over 60 will rise by 109.5% [2]. It is the only country in the Latin American region with a life expectancy over 80 years [3]. The accelerated aging of the population, together with the increase in

Universidad de los Andes, Chile, Santiago, Chile



© The Author(s) 2022. **Open Access** This article is licensed under a Creative Commons Attribution 4.0 International License, which permits use, sharing, adaptation, distribution and reproduction in any medium or format, as long as you give appropriate credit to the original author(s) and the source, provide a link to the Creative Commons licence, and indicate if changes were made. The images or other third party material in this article are included in the article's Creative Commons licence, unless indicated otherwise in a credit line to the material. If material is not included in the article's Creative Commons licence and your intended use is not permitted by statutory regulation or exceeds the permitted use, you will need to obtain permission directly from the copyright holder. To view a copy of this licence, visit http://creativeccommons.org/licenses/by/4.0/. The Creative Commons Public Domain Dedication waiver (http://creativecommons.org/publicdomain/zero/1.0/) applies to the data made available in this article, unless otherwise stated in a credit line to the data.

^{*}Correspondence: xfarfan@uandes.cl

life expectancy, has led to a higher burden of disease and years of life lost due to disability, disease or premature mortality attributable to aging. In this context, Chile is one of the countries with a low level of healthy aging [1] and a high mortality rate (64.5%) in people aged 70 years and older. The first cause of death in Chile, is cancer (28.8%), displacing cardiovascular diseases (26.6%), followed by diabetes and renal diseases (7.8%); digestive diseases (7.45%); neurological disorders (6.06%) and respiratory diseases (5.65%) [4]. There are higher risks of death in OA in lower socioeconomic groups, with less schooling, and these differences are even greater in women (5,6).

This epidemiological context entails an unmet demand in Chile, related to changes in public policies [5] and professional practice regarding patients not only with oncologic disease but also with advanced chronic diseases (ACI), with a disease trajectory perspective, which implies early introduction of palliative support.

The early palliative care is associated with better quality of life [6] and lower organ failure and fragility in end stages [7]. PC needs are not only limited to oncological patients. It is estimated that 75% of the global population will need palliative support due to one or more advanced chronic illnesses (ACI) [8]. It is crucial to have early detection for patients who need PC to fulfill their needs on different personal levels: physical, psychosocial and spiritual [3]. Having validated instruments which can objectify this clinical inflection point, is fundamental for planning treatment at different care levels [9].

The identification of this clinical transition is more intuitive in patients with cancer, due to the course of their disease. However, in patients with ACS, due to their continuous decompensations and clinical situation, life prognosis can be highly variable, which makes it difficult to identify the palliatives needs. The training of professionals and the health care resources allocated to this service in Chile are scarce, so that the availability of clinical instruments for the early identification of these individuals is a challenge for the country [10].

In 2010 the University of Edinburgh Primary Palliative Care Research Group and NHS Lothian (Edinburgh, Scotland) developed the "Supportive & Palliative Care Indicators tool", SPICT™. It was a tool to identify PC needs and to avoid "prognostic paralysis" [11]. It has been validated in different European countries and translated into Spanish. The SPICT-ES™ version is a quantitative and multifactorial analysis based on general and clinical indicators. It is an easily understood instrument for implementation [10, 11]. An equal cutoff point is established with two general positive indicators and one clinical indicator para determiner a "SPICT-ES positive", i.e., a patient who is a candidate for palliative support. Evidence

has shown adequate sensitivity and specificity for SPICT- ES^{TM} for identifies PC needs consistently [9, 12].

There is currently a favorable evolutionary scenario PC coverage for non-oncological patients. Specifically, Chile in 2021 passed a law which provides for palliative care and the rights of people suffering from terminal or severe illnesses [13]. The lack of validated instruments which can identify this patient group delays PC provision, giving rise to the objective of this study; The purpose of this study is adapt and validate the SPICT-ESTM instrument to identify PC needs among OA in Chile.

Hypothesis

The SPICT-ES $^{\text{TM}}$, will allow us to reliably and validly identify the need for palliative care among Chilean OA with adequate psychometric properties to be used as a clinical instrument.

Materials and methods

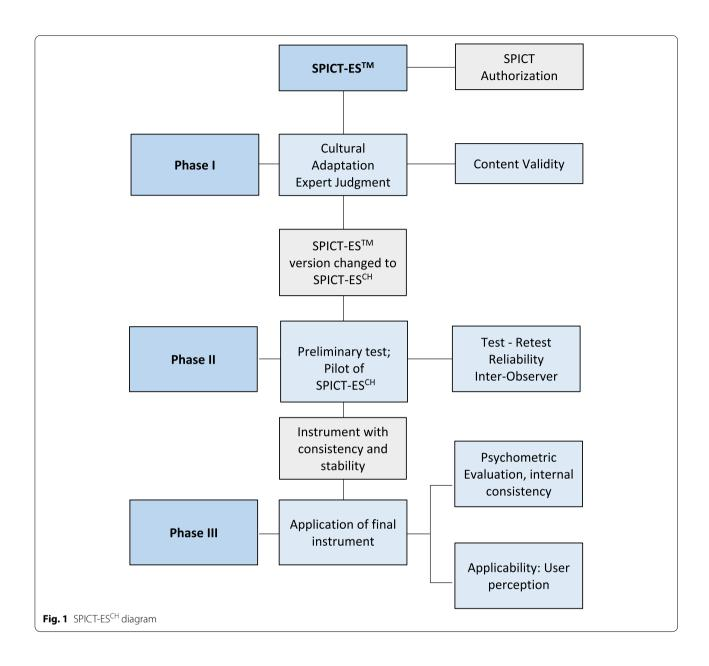
Quantitative, longitudinal and analytical study design. Study performed between June 2019 and July 2021. For its development, approval was obtained from the Scientific Ethical Committee of the Universidad de los Andes (CEC201835) and the authorization of the author of both the original SPICTTM instrument [14] and its version translated into Spanish, SPICT- ESTM, which was used in this study [10]. All methods used in this project were carried out in accordance with national and international guidelines and standards governing research ethics in humans.

The study was done in three phases (Fig. 1) established according to recommendations from the literature [15, 16], with validation and transcultural adaptation to a Chilean context via expert judgment (Phaser I), a pilot study (Phase II) and applying the final instrument to evaluate internal consistency (Phase III).

The instrument was applied in 5 health centers established in different districts of the city of Santiago de Chile; 2 hospitals (1 public and 1 private) and 3 OA residences. The centers were included because of their different morbidity care coverage.

The sample and the target population included in each stage of the study was established according to the literature review. Likewise, the statistics used are described for each of the phases. The data was anonymized and coded in order to protect confidentiality.

Phase I was done through a concordance analysis with a panel of experts selected by eligibility criteria according to literature recommendations; study construct, professional competence, experience in clinical judgment, decision making, training and experience in their respective areas [15–17]. The expert panel consisted of 5 physicians and 6 nurses, professionals specializing in palliative care,



internal medicine and/or geriatrics, with 3 years or more of clinical experience, who analyzed the linguistic, conceptual and cultural aspects of the instrument [16].

The judges' evaluation method is based on the analysis of experts until reaching an agreement for all the items according to the validity indicators of semantic and idiomatic equivalence; clarity, relevance and pertinence, according to the guidelines of cross-cultural adaptation (Beaton et al., 1993., 2000). Data collection was done by means of a 5 items Likert-type survey through Google Forms.

Content evaluation was performed using an online system and each item was assessed for its adequacy, clarity,

consistency, and relevance [15, 18]. For this phase, the statistical methods used are based on the content validity index (IVC) and the content validity ratio (CVR) to determine the items of the instrument that are adequate and should be kept in the final version of the instrument and to establish the average validity of all items evaluated by the experts, respectively. According to the literature, the consensus for the study is established from a CVI of 0.80 and an RVC of 0.5, depending on the number of judges (Lawshe, 1975) [19]. Cronbach's alpha was used to strengthen the item correlation analysis between judges considering the number of variables in the instrument and Lawshe's coefficient to ensure that the concordance

inter-judge is reliably positive, and that the preliminary version of the instrument complies with cross-cultural equivalence [20].

The instrument resulting from this stage was called $SPICT-ES^{CH}$ and presented to the author for evaluation and comments.

Consistency and stability evaluations for the SPICT-ES^{CH}, were done in the Phase II, via the test–retest method with a second application the instrument by the same observer and an interval of 10 days [15]. 30 patients were recruited [19], with the inclusion criteria being older than 65 and being entered in an OA home. Residents without cognitive deterioration signed informed consent, while for those with cognitive deterioration consent was obtained from their guardian. This phase was essential to verify conceptual and idiomatic equivalence, responsiveness and comprehension in the target population.

The instrument was applied by nurses who fulfilled the inclusion criteria for informed consent and who had participated in patient care. Nurses who had known the patient clinically for less than 3 days were excluded [10]. The statistic used for reliability between the two measurements was Pearson's correlation coefficient [15]. This phase was used to submit the SPICT-ES^{CH} to the final test and evaluate psychometric reliability characteristics.

Finally, Phase III evaluated reliability of SPICT-ES^{CH} to determine test measures what it is supposed to measure and the degree of correlation among the items [14, 21, 22]. The participants were recruited from 2 hospital centers, one public and one private, and from 3 OA homes from urban areas of Santiago, Chile, with the same eligibility criteria as in Phase II. 15 clinical nurses participated after signing informed consent and receiving training about the objectives and application of the SPICT-ES^{CH}. To calculate sample size, we followed the recommendations of Nunnally regarding the number of items considering 30% non-answered [10].

For the statistics, was used Cronbach's α now with internal consistency perspective (value over 0.7) and the analysis of the relation between the global SPICT-ES^{CH} results and its items with Odd-Ratio (OR), p-value and its

confidence interval (CI) at 95%, by a logistic regression model and coefficients plotted in "coef-plot".

Application of the SPICT-ES^{CH} was also evaluated in terms of feasibility; application time, item pertinence, comprehension, clarity and interpretation of the scoring via a self-applied survey among the clinical nurses.

Results

In the cultural adaptation model, all the items of the instrument were conserved and some semantic modifications were made. The analysis showed 3 items with a concordance below 0.80; "caregiver overload", "significant weight loss" and "functional impairment due to cancer progression". These underwent three further rounds of expert evaluation, introducing the suggested modifications (Table 1) until inter-judge concordance by index validity, ratio validity and an α of 0.93; 0.97 and 0.87, respectively. The analysis using Lawshe's coefficient showed an acceptability of the instrument of 84%.

The pilot study for the SPICT-ES^{CH} instrument showed a correlation with a Pearson coefficient (ρ) of 0.9167 (valor-p < 0.0001) revealing a linear relation between the two instrument measurements, consistency over time and a positive correlation between items (Fig. 2).

In the third phase, we analyzed 292 instruments after application. 66% were from females, with an average age of 79.4 and a SPICT-ES^{CH} positivity of 53.4% (Table 2) with a higher prevalence of cardiovascular disease (38%) compared to oncological disease (14%). Regarding comorbidity, 61% of patients presented 2 or more chronic diseases, with arterial hypertension and diabetes mellitus standing out (Table 3).

In the statistical analysis item 23 was eliminated, as it presented no variation and remained constant among all participants. According to the logistical model presented, the ORs were obtained for each question, along with their *p*-values and CI. Table 4 presents the highest OR values.

The ORs obtained show that the items predict the positivity of the SPICT-ES^{CH}. However, questions 20, 27 and 28 do not fulfill said capacity. Questions 22, 23 and 24 obtain an OR equal to 1, since when these questions

 Table 1
 Semantic changes phase I, expert judgment for content validity

ORIGINAL QUESTION (SPICT-ES [™] , Fachado A, et al., 2018)	EXPERTS' MODIFICATION (SPICT-ES ^{CH})
"The caregiver for the patient needs more help and support"	"The caregiver for the ill person needs more help and support due to overload affecting various personal spheres (physical, psychosocial, professional and/or spiritual)"
"The person has had significant weight loss during the last few months, or remains underweight"	"The person has had significant unintentional weight loss greater than 10% of total weight in the last 6 months, or remains underweight"
"Functional deterioration due to oncological disease progression"	"Deterioration and general decrease of physical functions due to oncological disease progression"

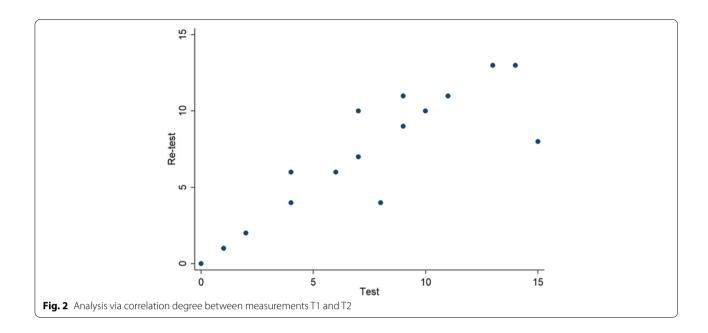


Table 2 Sociodemographic distribution and SPICT-ES^{CH}, Chile 2022

Variable		n/mean ^a	%/SD ^b
SPICT-ES ^{CH}	Negative	136	46.58
	Positive	156	53.42
Sex	Female	188	64.38
	Male	104	35.61
Age		79.43	11.03

^a Qualitative variables are described by absolute frequencies, while quantitative variables are described by averages

Table 3 Patient morbidity prevalence SPICT-ES^{CH}, Chile 2022

Pathology	%
2 or more Chronic Diseases	61
Cardiovascular Disease ^a	38
Cancer	14
Other pathologies ^b	12
Fragility/Dementia	11
Respiratory Disease	10
Fractures ^c	6
Renal Disease	3
Digestive Disease	1

^a Heart Failure, Cardiopathy, Arrhythmia, ACV

Table 4 Logistical model SPICT-ES^{CH} positive, Chile 2022

OR	<i>p</i> -value	LI CI95%	LS CI95%
30.81	< 0.001	16.14	58.85
71.11	< 0.001	9.67	522.74
43.52	< 0.001	5.88	321.91
32.75	< 0.001	11.54	92.95
48.77	< 0.001	11.65	204.18
	30.81 71.11 43.52 32.75	30.81 < 0.001 71.11 < 0.001 43.52 < 0.001 32.75 < 0.001	30.81 < 0.001 16.14 71.11 < 0.001 9.67 43.52 < 0.001 5.88 32.75 < 0.001 11.54

are answered positively, there are no cases of negative SPICT-ES CH .

With the estimated OR, applying the natural logarithm function, we can obtain the model coefficients via which the point value can be graphed along with their confidence intervals (Fig. 3). The consistency analysis determined a Cronbach's alpha of 0.8662.

After the three phases of the study, the feasibility evaluation indicated that 100% of nurses *strongly agree* on the survey indicators that "the language of the SPICT-ES^{CH} is comprehensible", "the time required to apply it favors its use", and "recognizing patients who need palliative care would help with therapeutic decisions". 75% of the professionals *agree* that "the instrument is applicable to the type of patient I work with" and "consider it useful in a clinical environment".

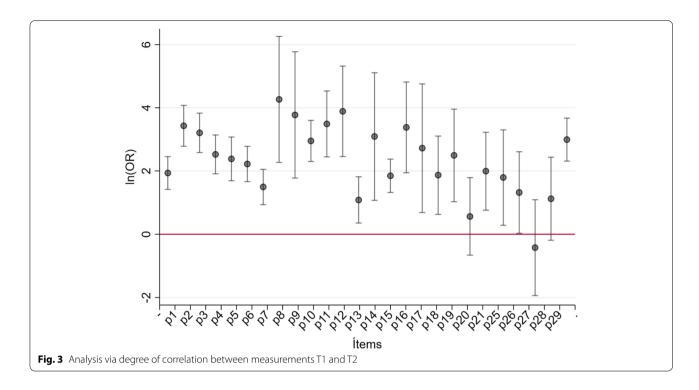
Discussion

The Spanish version of the SPICT-ESTM has been culturally adapted to the Chilean OA population according to the methodological steps proposed [15]. We have

^b Standard deviation (SD): Qualitative variables are described by relative frequencies and quantitative variables by standard deviation

^b Dyslipidemia, Hypothyroidism, Depression, Sarcopenia, Obesity, Underweight, Urinary tract infection, Parkinson's, Anemia

^c Fracturing of hip, femur, or humerus



also evaluated its psychometric properties as a reliable instrument.

The cultural adaptation process for the instrument showed a semantic equivalence with the SPICT-ES[™] translated into Spanish by Fachado A et al., (2018), making it necessary to add some words/expressions in 3 items to more clearly describe the indicators, similar to what was done in other adaptations [23, 24]. Based on the concordance level, it is interpreted that SPICT-ES^{CH} corresponds to an instrument that gathers evidence of content validity, with clear items, coherent with the construct to be measured and feasible to be submitted to the following stages.

The results of the pilot test determined excellent reliability, with a value above 0.9 according to Carvajal et al., (2011), demonstrating stability with an almost perfect correlation between the two applications.

In the final application of the SPICT-ES^{CH}, its positivity reached 53.4% within all applications, similar to reports from other studies in the geriatric population, with a cutoff of two general indicators and one clinical [25, 26].

Another finding was that the most frequently measured items to determine a positive SPICT-ES^{CH}, were clinical indicators; "deterioration and decrease of physical function", "loss of ability to speak with little social interaction" and "too frail for oncological treatment". This contrasts with Afshar et al., (2020) who mainly describe general indicators, except for "functional limitation or persistent irreversible deterioration", another prevalent general

indicator in the results of this study. However, considering the scientific literature both indicators, clinical and general, must be complemented [9].

Statistical analysis by item showed that 23 of them showed statistical significance, and therefore a greater chance of a positive SPICT-ES^{CH}. Similarly, the items measured the aspect to evaluate, contributing to the usefulness of this instrument for detecting palliative needs [25]. The internal consistency of 0.8662 confirmed correlation and intercorrelation between items.

The clinical indicators of "severe peripheral artery disease", "cirrhosis with one or more complications", "persistent respiratory failure" and "chronic terminal illness with deteriorating health", were present in a very low percentage of the sample analyzed. Therefore, its capacity to predict a positive SPICT-ES^{CH} is insufficient in this sample. Meanwhile, the conditions "liver transplant" and "respiratory failure requiring mechanical ventilation" were not reported in the measurements.

The usefulness of a clinical instrument is also measured by its feasibility of application and its acceptance by professionals [9]. The nurses who participated in this study considered that the SPICT-ES^{CH} is easily applied in geriatric populations with an average time of 3 min, which decreased following familiarization. They recognized its usefulness for detecting patients who required a palliative approach [24]. Non-identification of PC needs can have undesirable effects for both patients and their families [27].

Applying the SPICT-ES^{CH} could help drive early palliative care planning [28], in patients with oncologic and non-oncologic disease, improving quality of life and the dying process in this population.

Study limitations

We did not perform any criteria validation, since the beginning of this study had no similar instrument validated in Chile as a gold standard. Only nurses participated during the SPICT-ES^{CH} application phases, which may bias the final results. This study was only done at low- to medium-complexity health care levels, without evaluating OA in more severe conditions o specifically primary care, however, patients of different levels of health complexity and socioeconomic level were included to enrich the results of the study.

Conclusion

There are currently few psychometric analysis studies of SPICT-ES versions in a numerous group of OA. The results of this study are therefore a contribution to recognizing this instrument as a reliable tool to support the decision for an early start to palliative care in geriatric populations, with both oncological and non-oncological diseases.

Validation of the SPICT-ES^{CH} may contribute as a clinical tool for the timely detection of OA requiring palliative care at different levels of health care. This study will determine the delivery of the SPICT-ES^{CH} to be used by health professionals in the screening of palliative support needs. In this context, the necessary effort will be made to include it in the palliative care program for oncologic and non-oncologic patients, strengthening the implementation of the universal PC law in Chile, with the purpose of providing better care during terminal illness.

Abbreviations

PC: Palliative Care; ACD: Advanced chronic Illness; SPICT: Supportive & Palliative Care Indicators tool; SPICT-ES^{CH}: Supportive & Palliative Care Indicators tool, Spanish version, Chile; Cl: Confidence Interval; OR: Odd ratio; OA: Older adults; IVC: Content validity index; CVR: Content validity ratio.

Acknowledgements

Our thanks to panel of experts: Paula Ossandón, Irene Muñoz, Mauricio Toro, Jorge Barros, Joyce Melnyck, Paula Villagra, Eliana Antuña, Fernando San Cristobal, Juan Rodriguez, Lorena Baez and Antonieta Ricco. To the clinical nurses of the Instituto Nacional de Geriatría, Clínica de la Universidad de los Andes, and the ACALIS Residencies, especially Kathy Gómez, Patricia Cepeda and Claudia Caravante. To Nicolás Valdés for his support in the statistical analysis. To each of the older adults who agreed to use their data and their relatives, and to those who reviewed this article.

Authors' contributions

X Farfán-Zúñiga and M Zimmermann-Vildoso had the original idea for the study and wrote the study protocol. They contributed to the implementation of the study and wrote, reviewed and performed the final revision of the manuscript. All authors read and approved the final manuscript.

Funding

This study was supported by the Research Assistance Fund of the Universidad de los Andes. Chile.

Availability of data and materials

The data sets generated and analyzed during this study are not available to the public, because they are in a private database. However, they are available from the corresponding author upon reasonable request.

Declarations

Ethics approval and consent to participate

The study was approved by Comité Ético Científico, Universidad de los Andes, Chile (CEC201882), Santiago January 13, 2019. All participants gave their written informed consent.

Consent for publication

Not applicable.

Competing interests

The authors declare that they have no competing interests.

Received: 30 April 2022 Accepted: 24 November 2022 Published online: 16 December 2022

References

- Leiva A, Troncoso-Pantoja C, Martínez-Sanguinetti M, Nazar G, Concha-Cisternas Y, Martorell M, et al. Personas mayores en Chile: el nuevo desafío social, económico y sanitario del Siglo XXI. Rev Méd Chile. 2020;148(6):799– 809. https://doi.org/10.4067/S0034-98872020000600799.
- Aranco N, Stampini M, Ibarrán P, Medellin. Panorama de envejecimiento y dependencia en América Latina y el Caribe. Banco Interamericano de Desarrollo. División de Protección Social y Salud. Resumen de Políticas N° IDP-PB-273. BDI, enero de 2018. Disponible en: https://www.gerontologia.org/portal/archi vosUpload/uploadManual/Panorama-de-envejecimiento-y-dependencia-en-America-Latina-y-el-Caribe.PDF. Consultado 10 de enero de 2022.
- World Health Organization. World Health Statistics 2018. Monitoring health for the SDGs, Sustainable Development Goals. https://apps.who. int/iris/handle/10665/272596 (2018). Consultado 10 de enero de 2022.
- Martínez-Sanguinetti MA, Leiva-Ordoñez AM, Petermann-Rocha F, Celis-Morales C. ¿Cómo ha cambiado el perfil epidemiológico en Chile en los últimos 10 años?. Rev. Méd. Chile . 202. Doi: http://dx.doi.org/https://doi. org/10.4067/S0034-98872021000100149.
- Ogura S, Jakovljevic M. Editorial: global population aging health care, social and economic consequences. Front Public Health. 2018;6:335. https://doi.org/10.3389/fpubh.2018.00335.
- Vanbutsele G, Van Belle S, Surmont V, De Laat M, Colman R, Eecloo K, Naert E, De Man M, Geboes K, Deliens L, Pardon K. The effect of early and systematic integration of palliative care in oncology on quality of life and health care use near the end of life: A randomised controlled trial. Eur J Cancer. 2020; doi: https://doi.org/10.1016/j.ejca.2019.11.009. Epub 2019 Dec 5. PMID: 31812934.
- Esteban-Burgos AA, Lozano-Terrón MJ, Puente-Fernandez D, Hueso-Montoro C, Montoya-Juárez R, García-Caro MP. A new approach to the identification of palliative care needs and advanced chronic patients among nursing home residents. Int J Environ Res Public Health. 2021;18:3171. https://doi.org/10.3390/ijerph18063171.
- Gómez-Batiste X, Martínez-Muñoz M, Blay C, Amblàs J, Vila L, Costa X, Villanueva A, et al. Identifying patients with chronic conditions in need of palliative care in the general population: development of the NECPAL tool and preliminary prevalence rates in Catalonia. BMJ Support Palliat Care. 2013;3:300–8. https://doi.org/10.1136/bmjspcare-2012-000211.
- Walsh RI, Mitchell G, Francis L, van Driel ML. What diagnostic tools exist for the early identification of palliative care patients in general practice? a systematic review. J Palliat Care. 2015;31:118–23. https://doi.org/10.1177/ 082585971503100208 PMID: 26201214.

- Glasinovic A., Reyes M, Becerra M, Carmona P. Enfoque de CP no oncológico y de fin de vida para médicos de la atención primaria de salud en Chile. Rev Med Fam 2020; Vol. XIV, (1): [23–29]
- Fachado A, Martínez N, Roselló M, Rial J, Oliver E, García R, et al. Adaptación y validación al español del cuestionario de identificación paliativa SPICT-ES™. Rev. Saúde Pública. 2018; https://www.scielo.br/j/rsp/a/ggYfGHhYknpZvbbXwKMYykg/?format=pdf&lang=es
- Afshar K, Feichtner A, Boyd K, Murray S, Jünger S, Wiese B, et al. Systematic development and adjustment of the German version of the Supportive and Palliative Care Indicators Tool (SPICT-DE). BMC Palliative Care. 2018; +https://bmcpalliatcare.biomedcentral.com/articles/https://doi.org/10. 1186/s12904-018-0283-7
- Biblioteca del Congreso Nacional. Ley que consagra los cuidados paliativos y los derechos de las personas que padecen enfermedades terminales o graves. https://www.bcn.cl/historiadelaley/nc/historia-de-laley/7923/ (2021) Consultadodo 15 enero 2022.
- Boyd K, Highet G, Crawford D, et al. Identifying patients with advanced illness for needs assessment and care planning: SPICT in practice. BMJ Supportive & Palliative Care. 2012; https://spcare.bmj.com/content/2/ Suppl 1/A43.1
- Carvajal A, Centeno C, Watson R., Martínez M, Sanz Rubiales Á. ¿Cómo validar un instrumento de medida de la salud?. Anales Sis San Navarra. 2011; http://scielo.isciii.es/scielo.php?script=sci_arttext&pid=S1137-66272011000100007&lnq=es.
- Poblete-Troncoso M, Valenzuela-Suazo S, Merino JM. Validación de dos escalas en la medición del cuidado humanos transpersonal basadas en la teoría de Jean Watson. Aquichán. 2012; http://www.scielo.org.co/scielo. php?script=sci_arttext&pid=S1657-59972012000100002&Ing=en.
- 17. Escobar-Perez., Martínez, A. Validez de contenido y juicio de expertos: Una aproximación a su utilización. Avances en Medición. 2008. https://www.researchgate.net/publication/302438451_Validez_de_contenido_y_juicio_de_expertos_Una_aproximacion_a_su_utilizacion
- Beaton DE, Bombardier C, Guillemin F, Ferraz MB. Guidelines for the process of cross-cultural adaptation of self-report measures. Spine. 2000;25(24):3186–91. https://doi.org/10.1097/00007632-20001 2150-00014.
- Pedrosa I, Suárez-Álvarez J, García-Cueto E. Evidencias sobre la validez de contenido: avances teóricos y métodos para su estimación. Acción psicol. 2013. https://doi.org/10.5944/ap.10.2.11820.
- Lawshe CH. A quantitative approach to content validity. Personnel Psychol. 1975;28:563–75.
- Mudge AM, Douglas C, Sansome X, et al. Risk of 12-month mortality among hospital inpatients using the surprise question and SPICT criteria: a prospective study. BMJ Support Palliat Care. 2018;8(2):213–20. https://doi.org/10.1136/bmjspcare-2017-001441.
- Reidl-Martínez. Confiabilidad en la medición. Investigación educ. médica. 2013; Disponible en https://www.redalyc.org/articulo.oa?id=349733227007
- Sripaew S, Fumaneeshoat O, Ingviya T. Systematic adaptation of the Thai version of the supportive and palliative care indicators tool for lowincome setting (SPICT-LIS). BMC Palliat Care. 2021;20(1):1–9. https://doi. org/10.1186/s12904-021-00729-y.PMID:33607991;PMCID:PMC7896360.
- Casale G, Magnani C, Fanelli R, Surdo L, Goletti M, Boyd K, D'Angelo D, Mastroianni C; SPICT-IT[™] study group. Supportive and palliative care indicators tool (SPICT[™]): content validity, feasibility and pre-test of the Italian version. BMC Palliat Care. 2020; doi: https://doi.org/10.1186/s12904-020-00584-3. PMID: 32505197; PMCID: PMC7276086
- De Bock R, Van Den Noortgate N, Piers R. Validation of the Supportive and Palliative Care Indicators Tool in a Geriatric Population. J Palliat Med. 2018; doi: https://doi.org/10.1089/jpm.2017.0205. Epub 2017 Aug 9. PMID: 28792787.
- Scaccabarozzi G, Amodio E, Pellegrini G, Limonta F, Lora Aprile P, Lovaglio PG, et al. The "ARIANNA" Project: An Observational Study on a Model of Early Identification of Patients with Palliative Care Needs through the Integration between Primary Care and Italian Home Palliative Care Units. J Palliat Med. 2018; doi: https://doi.org/10.1089/jpm.2017.0404. Epub 2018 Mar 20. PMID: 29649403.
- Petrova M, Wong G, Kuhn I, et al Cuidados paliativos y al final de la vida comunitarios oportunos: una síntesis realista BMJ Supportive & Palliative Care Publicado en línea primero. 2021; doi: https://doi.org/10.1136/ bmjspcare-2021-003066

 R Piers I Brauwer De H Baeyens et al 2021 Supportive and palliative care indicators tool prognostic value in older hospitalised patients: a prospective multicentre study BMJ Support Palliat Care https://doi.org/10.1136/ bmispcare-2021-003042

Publisher's Note

Springer Nature remains neutral with regard to jurisdictional claims in published maps and institutional affiliations.

Ready to submit your research? Choose BMC and benefit from:

- fast, convenient online submission
- $\bullet\,$ thorough peer review by experienced researchers in your field
- rapid publication on acceptance
- support for research data, including large and complex data types
- gold Open Access which fosters wider collaboration and increased citations
- maximum visibility for your research: over 100M website views per year

At BMC, research is always in progress.

Learn more biomedcentral.com/submissions

